
# **PVA-CSK Call station kit**

www.boschsecurity.com





- ▶ Call station kit for making custom made-call station
- Connectors for 3 alarm buttons or lockable key switch
- ► Connector for 15 programmable buttons
- ► Connector for microphone and loudspeaker

The PVA-CSK call station kit is a call station printed circuit board (PCB) for the PAVIRO system. The circuit board allows an application-specific call station to be installed, such as a fire department call station.

The call station kit is based on the call station, but has been optimized so that it is easy to adapt to different application areas. In addition to the stem microphone that is used with the PVA-15CST, a dynamic EMERGENCY microphone such as the LBB 9081 can also be connected.

The call station kit is equipped with an illuminated LC display (122 x 32 pixels). The call station has the following features:

- Possible to connect microphone with pre-amplifier and compressor/limiting switch
- Possible to connect five pre-programmed menu/ function buttons
- Possible to connect up to 15 function and selection buttons, programmable button assignment
- Possible to connect up to three alarm buttons or key switches
- Possible to connect an external microphone or audio source
- · Possible to connect a loudspeaker
- · High-resolution LC display
- Comprehensive parameter settings menu on the actual call station

- · Microphone and line monitoring
- Error message via LED and buzzer, and error text in the LC display
- Processor control of all functions
- Monitoring of the processor system via watchdog circuit
- Non-volatile FLASH memory for configuration data
  The call station is processor-controlled, and equipped
  with extensive monitoring functions. Line monitoring
  for the CAN bus and for audio transmission allows line
  interruptions and short-circuits to be detected and
  indicated to the user. The microphone, PTT button,
  alarm button and key switch monitoring allows line
  interruptions and short-circuits to be detected and
  reported.

The call stations can be configured quickly and easily using IRIS-Net. A graphical and dialog-based user interface allows the user to define all button functions, priorities, options, and other properties.

### Parts included

Quantity	Component
1	PVA-CSK printed circuit board
1	PVA-CSK display

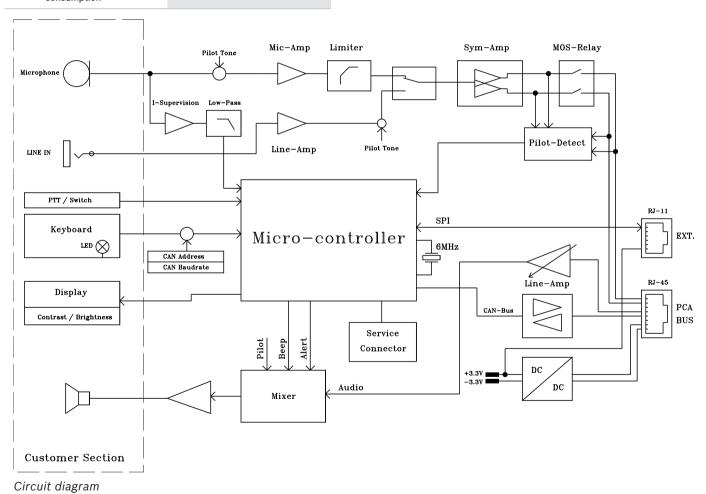
Quantity	Component
1	Set of connectors
1	Operation manual
1	Important safety instructions


Technical specifications	
Buttons (through screw-terminal connectors)	5 pre-programmed 15 programmable zone/ function buttons 3 supervised programmable optional emergency buttons 2 connections for each button; 23 buttons share 6 common VCCs (3V3 - DC) Each button has short circuit protection
LEDs connected to buttons (through screw-terminal connectors)	This kit supports open drain outputs with max. 5 mA per output. Using the internal supply, a maximum of 100 mA can be sourced for all outputs. The kit also provides an external power supply for lighting LEDs of external normal buttons. 2 connections (VCC & open collector) are available for each LED connected to a button. In total, 38 LEDs share 10 common MIX_PWR_LED. These LEDs are supplied with 5 V DC using the internal power supply. The connected LEDs are supplied with 24 V DC using the external power supply. Each LED circuit has short-circuit protection.
Power LED (through screw-terminal connectors)	Driven by MIX_PWR_LED (5 V DC or 24 V DC) 2 connections (VCC & open collector)
Fault LED (through screw- terminal connectors)	Driven by MIX_PWR_LED (5 V DC or 24 V DC) 2 connections (VCC & open collector)
Alarm LED (through screw-terminal connectors)	Driven by MIX_PWR_LED (5 V DC or 24 V DC) 2 connections (VCC & open collector)

Included LCD display kit	A flat ribbon cable connects the display to the call station kit mainboard. The ribbon cable length is +/- 300 mm
Others (through screw- terminal connectors)	1 audio source (line in) 1 supervised microphone input (eg. LBB9081) capsule and PTT button connection (input & VCC) with short-circuit protection. 1 loudspeaker connection, 1 additional +24 V DC power supply
External connectors	1 call station bus connector (control data + audio + power supply, RJ-45) 1 EXT connector (RJ-12, e.g. for call station extension)
Main power supply	
Nominal voltage	24 V DC (-10%/+30%)
Maximum voltage range	15-58 V DC
Nominal current consumption for main power supply	< 100 mA
Maximum supply current	
External power supply for lighting, without extensions	< 80 mA/24 V < 110 mA/18 V
<ul> <li>Internal power supply for lighting, without extensions</li> </ul>	< 150 mA/24 V < 200 mA/18 V
CAN interface	10, 20, or 62.5 kbit/s
Maximum mic input level	-21 dBu
Maximum line input level	+4 dBu
NF output	Balanced
Nominal level	+6 dBu
Maximum level	+12 dBu
Frequency response	200-16,000 Hz, +0/-3 dB
Signal-to-noise ratio (Mic and Line input, NF output)	≥ 60 dB
Buttons	
Nominal voltage	3.3 V DC
Max current	100 mA
PTT input switch	

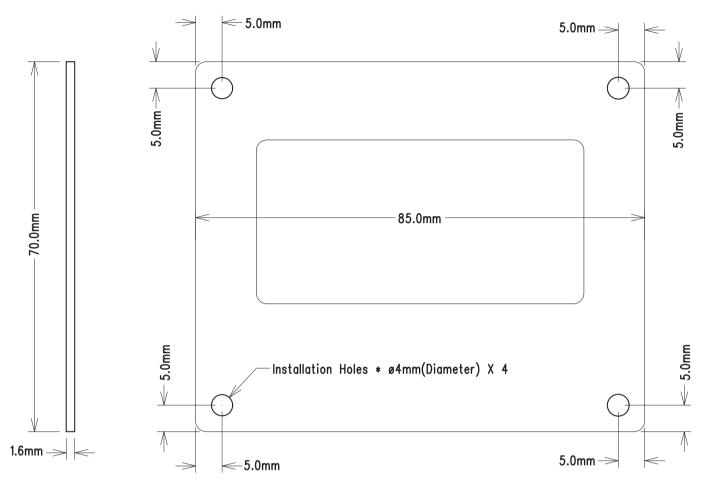
Nominal voltage	3.3 V DC
Max current	100 mA
LEDs	
Nominal drive current	5 mA for each LED
Maximum drive current	20 mA for each LED
Nominal drive voltage	<ul> <li>5 V by internal power supply for 5-V point lighting LEDs</li> <li>24 V by external power supply for 24-V ring lighting LEDs</li> </ul>
Additional power supply for industrial buttons backlight	
Nominal voltage	24 V DC (-10/+30%)
Nominal current consumption	< 300 mA

Maximum supply current	< 500 mA at 24 V
External speaker	
Nominal resistance	8 Ω
<ul> <li>Power rating</li> </ul>	1.5 W
Maximum power	2 W
Nominal operating voltage	3.5 V
Normal microphone (e.g. LBB 9081 reference)	
<ul> <li>Sensitivity</li> </ul>	3.1 mV/Pa ±4 dB
Frequency response	280-14000 Hz
Rated output impedance	500 Ω
Polar pattern	Omnidirectional
• Switch	On/off with remote control contact





Dimensions Mainboard



Dimensions LCD panel

## **Ordering information**

#### **PVA-CSK Call station kit**

Call station kit for the PAVIRO system; used for installing an application-specific call station, such as a fire department call station.

Order number PVA-CSK

# Represented by:

Europe, Middle East, Africa: Bosch Security Systems B.V. Boscn Security Systems B.V. P.O. Box 80002 5600 JB Eindhoven, The Netherlands Phone: + 31 40 2577 284 emea.securitysystems@bosch.com emea.boschsecurity.com

Germany: Bosch Sicherheitssysteme GmbH Robert-Bosch-Ring 5 85630 Grasbrunn Germany www.boschsecurity.com

North America: North America: Bosch Security Systems, Inc. 130 Perinton Parkway Fairport, New York, 14450, USA Phone: +1 800 289 0096 Fax: +1 585 223 9180 onlinehelp@us.bosch.com

www.boschsecurity.us

Asia-Pacific:

Robert Bosch (SEA) Pte Ltd, Security Systems Hobert Bosch (SEA) Pte Ltd, Sect 11 Bishan Street 21 Singapore 573943 Phone: +65 6571 2808 Fax: +65 6571 2699 apr.securitysystems@bosch.com www.boschsecurity.asia