

MIC-9502-Z30BVS9 PTZ thermal VGA-9mm 2MP 30x 9Hz, black MIC IP FUSION 9000i



The MIC IP fusion 9000i camera is an advanced PTZ surveillance platform designed to provide early detection in mission-critical applications. With its dual visible/thermal imaging capabilities, the MIC IP fusion 9000i camera is the perfect solution for robust and high-quality imaging needs.

The camera's distinctive, ruggedized design is wellsuited for extreme environments and adverse weather conditions such as high winds, rain, fog, ice, and snow.

Precision engineered using Bosch's domain expertise in material and mechanical engineering, the camera offers the most advanced imaging and positioning system solution available on the market.

Functions

Exceptional imaging performance

The MIC IP fusion 9000i camera incorporates a highperformance thermal imaging core and a 1080p starlight camera integrated in the same housing. This allows the camera to deliver simultaneous thermal and visible video streams, maximizing the ability to detect and react to long-range threats.

- Ruggedized IP PTZ camera with high performance thermal imager and HD visible imager sitting side-by-side
- Designed to provide the highest availability of useable images regardless of lighting conditions in extreme environments (weather, dust/debris/ smoke, etc.)
- Unique metadata fusion feature provides the ultimate in situation awareness
- Exceptional early detection capabilities: Object detection up to 4517 m (14,820 ft) based on DRI criteria
- Advanced on-board intelligent video tracking, object detection even when camera is on tours

Thermal imager

The thermal imager incorporates the latest un-cooled vanadium oxide microbolometer technology. This high sensitivity thermal imager is equipped with a fixed focal length Athermal lens that balances the field-ofview with maximizing the detection distance. User-adjustable settings for contrast and gain allow operators to optimize the image, ensuring delivery of the highest quality video. In addition, a wide variety of user-selectable thermal color modes are available allowing further optimization of the thermal image. Depending on model mix, QVGA resolution (320 pixels) and VGA resolution (640 pixels) versions are available, with choice of low (<9Hz) or high (30Hz) frame rates.

Visible imager

The 1080p60-capable visible imager has starlight technology and a 30x optical/12x digital zoom lens that provides high-quality images, excellent color performance, and unbeatable low-light sensitivity. High dynamic range ensures clear image reproduction in the most challenging high-contrast scenes.

Ruggedized design for extreme applications

The MIC IP fusion 9000i camera is designed for surveillance applications beyond the mechanical capabilities of normal PTZ domes or conventional positioning systems.

Ingress

The camera is environmentally sealed and complies with Type 6P and IP68 standards, when attached to a MIC-DCA or a MIC-WMB. This level of protection eliminates any risk of dust or water ingress, making the camera a perfect choice for use in extreme environments with rain, dust, snow, flying debris, and other challenging conditions.

In addition, the MIC camera's ingress protection method does not need periodic maintenance, which is required on cameras with pressurized housings.

Wide operating temperature range

The camera's operating temperature range of -40 °C to +65 °C (-40 °F to +149 °F) enables reliable surveillance monitoring in global locations from cold northern latitudes to hot equatorial and desert regions.

Rugged construction

The all-metal body has been engineered to withstand IK10-level impacts, and continuous low-frequency vibration. With its symmetrical, cross-section designed surfaces, the camera is also wellsuited to operating in sites with high wind conditions.

Excellent corrosion protection

The camera benefits from Bosch Automotive domain knowledge in material engineering and coatings. As a result, the superior metallurgy, chromate based pre-coating, and paint finish of the camera provides unprecedented protection against corrosion. Reliability is ensured by the camera's ability to withstand a 2000-hour salt atmosphere at elevated temperature corrosion resistance test, according to the ASTM B117 test method.

Window Wiper and Defroster

The camera features a highly durable, silicone wiper which removes moisture from both the glass and germanium windows. In addition, both windows incorporate embedded defrosters that minimize build-up of snow and ice, ensuring the highest-possible image details in extreme cold and moist conditions.

The wiper can also be integrated with third-party washer systems for regular cleaning and maintenance activities.

Intelligent Video Analytics on the edge

The camera includes the latest release of Intelligent Video Analytics for monitoring both the visible and the thermal image streams.

Designed for mission-critical applications, the video analytics can reliably detect, track, and analyze moving objects while suppressing unwanted alarms from spurious sources in the image, even in harsh weather conditions.

Advanced tasks like multiple line crossing, loitering, idle / removed object detection, crowd density estimation, occupancy and people counting are available for live alarming and forensic search. Object filters based on size, speed, direction, aspect ratio, and color can be defined.

Set-up time is minimized because only the installation height of the camera must be entered to calibrate the analytics.

After the camera is calibrated, the analytics engine can automatically classify objects as upright person, car, bike, or truck.

Video Analytics while camera is moving

The Intelligent Video Analytics can trigger an alarm when the visible imager detects objects in motion in alarm fields while the camera is moving. These alarm fields are defined once across all PTZ camera views. Any part of those fields that is currently within the camera's view becomes active. Thus, guard tours sweeping across the monitored areas in order to provide an intruder less time to slip by can now automatically alarm on those intruders as well. If desired, the alarm can even be used to trigger the camera's Intelligent Tracking feature.

Metadata Fusion imaging

The metadata fusion feature enables operators to receive notification of detected events from both thermal and visible image streams, regardless of which image stream they are viewing. This gives operators a much higher level of situational awareness, and eliminates the need to monitor both visible and thermal images constantly.

For example, a standard camera viewing a scene with limited visibility produces an image such as the one below.



The same scene viewed using the visible imager of the MIC IP fusion 9000i camera would include metadata fusion events detected by the thermal imager, as shown below.



Once alerted, operators can switch to the thermal image (below) of the scene, where they can easily see the objects creating the alarm. Hence, the metadata fusion feature provides enhanced situational awareness.



Intelligent Tracking

The newest generation of the Intelligent Tracking feature ensures smoother camera motion for more comfortable viewing and more reliable tracking of objects even under challenging scenes.

On the visible imager, when Intelligent Video Analytics application detects objects or individuals, the camera can automatically activate the Intelligent Tracking feature, which controls the pan/tilt/zoom actions of the camera in order to track objects and keep them in view.

Areas with potentially interfering background motion (moving trees, pulsating lights, and busy roads) can be masked out.

The camera supports 2 Intelligent Tracking modes:

• Auto mode: In this mode, the camera follows any object that has triggered an alarm in the Intelligent Video Analytics application. This mode is most useful for scenarios where the alarm cases can be clearly defined, for example, when no motion is expected at all. Click mode: In this mode, users can click on any object detected by the Intelligent Video Analytics application to enable the camera to track the movement of the selected object. This mode is most useful for scenarios where normal scene activity is expected.

H.265 Video encoding

The camera is designed on the most efficient and powerful H.264 and H.265/HEVC encoding platform. The camera is capable of delivering high-quality and high-resolution video with very low network load. With a doubling of encoding efficiency, H.265 is the compression standard of choice for IP video surveillance systems.

Intelligent streaming

Smart encoding capabilities, together with Intelligent Dynamic Noise Reduction technology and analytics, make the bandwidth consumption drop to extremely low levels. Only relevant information in the scene, such as motion or objects found with the analytics, are encoded.

The camera is capable of providing 4 streams of thermal video and 4 streams of HD visible video simultaneously (8 streams total). This allows the camera to deliver independent, configurable streams for live viewing, recording, or remote monitoring via constrained bandwidths.

Image Stabilization

Cameras on unstable mounts can move sufficiently to change the field of view. The higher the zoom value, the larger the change of the field of view. This change can make images unusable.

The camera has an Image stabilization algorithm that lets the camera sense continuous vibration. If it detects vibration, the camera corrects the shaky video in the vertical axis and the horizontal axis. The result is excellent image clarity and a stable field of view on the monitor. The Image stabilization function is important to eliminate movement that unstable camera mounts cause.

Note: Image stabilization is available on the visible camera only.


Other Features

The camera includes many advanced features that work to maximize performance and satisfy the most demanding system operation requirements.

Scene modes

The camera has a very intuitive user interface that allows fast and easy configuration to optimize image quality.

The visible imager has five user-selectable scene modes with pre-configured settings that optimize the imaging for a variety of applications, including Motion, Low light, and Vibrant. Operators can select different scene modes for day or night situations. The thermal imager has 12 user-selectable thermal mode options, including White hot, Black hot, Red Light, Softlight, and Sunset.



Examples of visible and thermal color modes

Recording and storage management

The Bosch Video Recording Manager application can control recording management for the camera. Alternately, the camera can use its embedded local storage and iSCSI targets directly without any recording software.

The camera's embedded local storage (internal EMMC-based memory) can be used for recording "at the edge" or for Automatic Network Replenishment (ANR) to improve the overall recording reliability. At the worst case--full streaming conditions, comprising both visible and thermal image streams, metadata, and audio--up to 4 hours of local storage time is possible.

Furthermore, pre-alarm recording is available to capture details of an incident before the alarm actually occurs.

High performance PTZ operations

The camera has a closed-loop feedback control system using a 15-bit position resolver. This resolver ensures high accuracy coordinates are linked with every pan/tilt position. Because the camera always knows where it is pointed, it will return automatically to its original position even if moved by extremely high winds.

The pan and tilt mechanism of the camera is a ruggedized, spur gear system. The brushless motors directly control the pan and tilt movement using a finely-tuned gear train designed to minimize backlash and support continuous operation without much wear and tear.

With a full 360° continuous rotation pan, 296° tilt control, and super-quick pan (120°/second) and tilt (90°/second) operational speeds, the camera outperforms other cameras in its class.

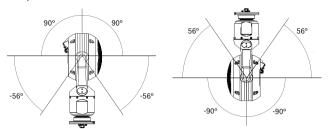


Fig. 1: Tilt range of MIC IP fusion 9000i camera The camera's ability to operate at very slow speeds (<0.2°/second) means it excels at tracking slowmoving objects or objects at a distance. The camera supports 256 pre-positions and two styles of Guard Tours: Preset and Record/Playback. One preset tour has capability for up to 256 consecutive pre-positions and the other with up to 256 userdefined pre-positions. Both offer configurable dwell

time between pre-positions. The camera also provides support for two custom recorded tours, which have a combined duration of 30 minutes of movements. The custom tours are recorded macros of an operator's movements, including pan, tilt, zoom, focus and pre-position activities. Operators can play back tours in a continuous manner.

System integration and ONVIF conformance

The camera conforms to the specifications for ONVIF Profile S, ONVIF Profile G, and ONVIF Profile M. (ONVIF is the acronym for Open Network Video Interface Forum.) For H.265 configuration, the camera also supports Media Service 2, which is part of ONVIF Profile T. Compliance with these standards guarantees interoperability between network video products, regardless of manufacturer. Third-party integrators can easily access the internal feature set of the camera for integration into large projects. For more information, see the Bosch Integration Partner Program (IPP) website (ipp.boschsecurity.com).

Access and Data Security

Special measures are necessary to ensure the highest level of security for device access and data transport. On initial setup, the camera is only accessible over secure channels. You must set a service-level password in order to access camera functions. Web browser and viewing client access can be protected using HTTPS or other secure protocols that support state-of-the-art TLS 1.2 protocol with updated cipher suites including AES encryption with 256 bit keys. No software can be installed in the camera, and only authenticated firmware can be uploaded. A threelevel password protection with security recommendations allows users to customize device access. Network and device access can be protected using 802.1x network authentication with EAP/TLS protocol. Superior protection from malicious attacks

is guaranteed by the Embedded Login Firewall, onboard Trusted Platform Module (TPM) and Public Key Infrastructure (PKI) support.

The advanced certificate handling offers:

- Self-signed unique certificates automatically created when required
- Client and server certificates for authentication
- · Client certificates for proof of authenticity
- · Certificates with encrypted private keys

Regulatory information

For a full list of all related certifications/standards, refer to the Product Tests Report, available on the online catalog, on the Documents tab of the product page for your device. If the document is unavailable on the product page, contact your sales representative.

HD standards

- Complies with the SMPTE 274M-2008 Standard in:
 - Resolution: 1920x1080
 - Scan: Progressive
 - Color representation: complies with ITU-R BT.709
 - Aspect ratio: 16:9
 - Frame rate: 25, 30, 50 and 60 frames/s
- Complies with the 296M-2001 Standard in:
 - Resolution: 1280x720
 - Scan: Progressive
 - Color representation: complies with ITU-R BT.709
 - Aspect ratio: 16:9
 - Frame rate: 25, 30, 50 and 60 frames/s

| Standards | Туре |
|---------------|--|
| Emissions | EN 55032 class A FCC: 47 CFR Part 15 B, class A RCM: AS/NZS CISPR 32 |
| Immunity | EN 50130-4 EN 50121-4 |
| Environmental | IEC 60068-2-1 IEC 60068-2-2 IEC 60068-2-30 |
| Safety | EN 60950-22 CAN/CSA C22.2 No. 62368-1-14, Ed. 2 EN 62368-1 UL 62368-1 |
| Marks | UL, CE, WEEE, RCM, EAC [*] , FCC, RoHS, VCCI, CMiM |

| ISO Quality Systems | ISO 9001 |
|---------------------|-----------|
| | ISO 14001 |

* Not available for 9mm models.

| Region | Regulatory compliance/quality marks | |
|-----------|-------------------------------------|--|
| Australia | RCM | |
| Morocco | CMIM | |
| Europe | CE | |
| USA | UL | |
| Japan | VCCI | |

Installation/configuration notes

MIC IP fusion 9000i cameras are available with different housing colors, two thermal imager resolution options, and thermal frame rate options. The last three letters of the model number identify the housing color ("B" (black), "W" (white), or "G" (grey)), the resolution, and the thermal frame rate. In the table below, "x" represents the letter for the housing color.

Note: Some models are not available in all regions.

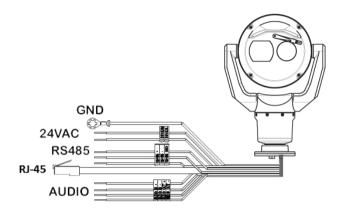
| Model | Resolution | Frame rate |
|---------------------------|----------------------|------------|
| MIC-9502-Z30-x QS | 320 pixel (Standard) | <9Hz |
| MIC-9502-Z30-x VS | 640 pixel (High) | <9Hz |
| MIC-9502-Z30-x VF | 640 pixel (High) | 30Hz |
| MIC-9502-Z30-x VF9 | 640 pixel (High) | 30Hz |
| MIC-9502-Z30-x VS9 | 640 pixel (High) | <9Hz |

(i) Notice

All thermal camera models are export-controlled by the U.S. Department of Commerce (USDoC). Depending on country of installation and application, an export license may be required. For more information, contact your local Bosch Security Systems Customer Service Center.

The camera has been designed for quick and easy installation, a key feature from Bosch IP video security products.

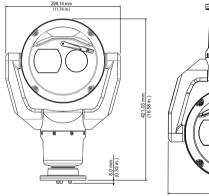
The camera can be powered using a standard 24 VAC power source and/or by a network-compliant 95W High Power-over-Ethernet (the Bosch version of High PoE). With a 95W High PoE Midspan (NPD-9501-E, sold separately) from Bosch, a single (Cat5e/Cat6e) cable connection provides everything needed to view,

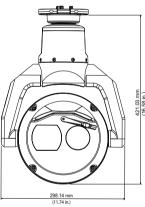


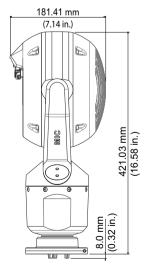
Interfaces for MIC IP fusion 9000i camera

Easy setup is guaranteed by using or Configuration Manager or the web browser built into the camera. Access to all settings, live video, and control functions is available in a user-friendly web page format.

Dimensional Drawings







| Parts included | | |
|----------------|----------------------------|--|
| Quantity | Component | |
| 1 | MIC IP fusion 9000i camera | |
| 1 | Quick Installation Guide | |
| 1 | base gasket | |
| 1 | RJ45 coupler | |
| 4 | MAC address labels | |
| 1 | ground screw | |

Technical specifications

Thermal camera core, high resolution (640 pixels)

| Imager | Focal Plane Array (FPA), un-cooled Vanadium Oxide microbolometer |
|--|---|
| Resolution/Effective Picture Elements | 640 × 480 |
| Pixel Pitch | 17 µm |
| Frame rate | <9Hz ("VS" models) 30Hz ("VF" models) |
| Lens | Athermal 9 mm (F1.8) or 50 mm (F1.2) |
| Field of View (FOV) | 9 mm lens: 70° x 52° 50 mm lens: 12.4° x 9.3° |
| Spectral Response | 8 to 14 μm |
| Thermal Sensitivity (NEDT) | <72mK (at room temperature; Noise Reduction ON) |
| Focus | Factory-set at infinity |
| Focus Distance | 9 mm lens: 9 m to ∞ (29.5 ft to ∞) 50 mm lens: 84 m to ∞ (276 ft to ∞) |
| Contrast enhancement | On/Off |
| Gain Level | User-adjustable |
| Brightness Level | User-adjustable |
| Noise reduction | On/Off |

| User-selectable thermal color 12 modes | | | | |
|--|-------------------------------------|--------------------------------------|--|--|
| Approximate Performance Range in ideal conditions based on DRI criteria** | Human 1.8 x 0.5 m (5.9 x 1.6 ft) | Object 2.3 x 2.3 m (7.5 x 7.5 ft) | | |
| Detection | 174 m (570 ft) | 800 m (2625 ft) | | |
| Recognition | 43 m (142 ft) | 200 m (656 ft) | | |
| Identification | 22 m (71 ft) | 100 m (328 ft) | | |

**For more information, including detection distances using video analytics, refer to the Video Analytics and Lens Calculator.

Visible camera core

| Imager | 1/2.8-type Exmor R CMOS sensor | | |
|---|---|--|--|
| Effective Picture Elements (Pixels) | 1945 x 1097 (2.13 MP) | | |
| Resolution | Full HD (1080p) | | |
| Lens | 30x motorized Zoom 4.3 mm to 129 mm F1.6 to F4.7 | | |
| Field of View (FOV) | 2.3° to 64.7° | | |
| Focus | Automatic with manual override | | |
| Iris | Automatic with manual override | | |
| Digital Zoom | 12x | | |
| Sensitivity (3100K, reflectivity 89%, 1/30, F1.6, 30 IRE) | Color Monochrome 0.0077 lx 0.0008 lx | | |
| Gain Control | AGC, Fixed | | |
| Aperture Correction | Horizontal and vertical | | |
| Electronic Shutter Speed (AES) | 1/1 sec to 1/30,000 sec (22 steps) | | |
| Signal-to-Noise Ratio (SNR) | >55 dB | | |
| Day/Night switch | Automatic IR cut filter | | |
| White Balance | 2000 K to 10,000 K ATW, AWB Hold, Extended ATW, Manual, Sodium Lamp Auto, Sodium Lamp | | |
| Day/Night | Monochrome, Color, Auto | | |

| Intelligent Defog feature | | Improves visibility when viewing foggy or other low-contrast scenes. | | |
|---|--|--|--|--|
| High dynamic range (HDR) | | 120 dB (25/30 fps) | | |
| Sectors / Title | | , or 16 user-selectable, independent Sectors h 20 characters per Title | | |
| Privacy Masks | 32, individually configurable; maximum 8 per Pre- position; programmable with 3, 4 or 5 corners; selectable color of Black, White, or Gray, as well as a "Auto" option in which the camera selects the most prevalent of the three colors (Black, White, or Gray) in the background scene as the Pattern color. | | | |
| Virtual Masks | 24 individually configurable Virtual Masks to hide parts of the scene (background motion such as moving trees, pulsating lights, busy roads, etc.) which should not be considered for flow analysis to trigger Intelligent Tracking. | | | |
| Pre-positions | 256, each with 20 characters per Title | | | |
| Guard Tours | Custom Recorded Tours - two (2), total duration 30 minutes: Pre-position tour - one (1), consisting of up to 256 scenes consecutively, and one (1) customized with up to 256 user-defined scenes | | | |
| Supported Languages | English, Czech, Dutch, French, German, Italian, Polish, Portuguese, Russian, Spanish, Japanese, Chinese | | | |
| Alarm control | defined In its mo | ased logic supports basic and complex pre- user-specified commands ost basic form, a "rule" could define which should activate which output(s). | | |
| Washer Pump Interface | Unit (MI | functions integrated. Alarm/Washer Interfac C-ALM-WAS-24, sold separately) provides al interface to user supplied washer pump | | |
| Camera status monitoring | Integrated sensors monitor operational status such a internal temperature, humidity level, incoming voltage level, vibration, and shock events. | | | |
| Diagnostics | Various status conditions are tracked in internal diagnostic log. Critical fault conditions will also be displayed on screen. | | | |
| Supported mounting options (with applicable accessories) | Direct to a surface On a wall (Conduit/cables down the wall) On the corner of a wall On a pole | | | |
| Image Stabilization | | Off, Auto | | |

| DORI | DORI definition | Distance to Object | | |
|-----------|--------------------|--------------------|-----------|----------------|
| | | WIDE 1X | TELE 30X | Scene width |
| Detect | 25 px/m | 62 m | 1913 m | 77 m |
| | (8 px/ft) | (203 ft) | (6276 ft) | (252 ft) |
| Observe | 63 px/m | 25 m | 765 m | 31 m |
| | (19 px/ft) | (81 ft) | (2510 ft) | (100 ft) |
| Recognize | 125 px/m | 12 m | 383 m | 15 m |
| | (38 px/ft) | (41 ft) | (1255 ft) | (50 ft) |
| Identify | 250 px/m | 6 m | 191 m | 8 m |
| | (76 px/ft) | (20 ft) | (628 ft) | (25 ft) |

Video content analysis

| Analysis type | Intelligent Video Analytics |
|----------------|------------------------------------|
| Configurations | Off / Global VCA / Profiles 1 - 16 |

| | | Visible image | Thermal image |
|-----------------------------|---------------------|------------------|------------------|
| Masking | | Х | Х |
| Alarm rules (combinable) | Any object | х | Х |
| (compinable) | Object in field | х | х |
| | Crossing line | х | Х |
| | Entering field | х | Х |
| | Leaving field | х | Х |
| | Loitering | х | Х |
| | Following route | х | Х |
| | Counter | х | Х |
| | Condition change | х | Х |
| | Similarity search | х | Х |
| | Flow / counter flow | x | Х |
| | Tampering | х | |
| | Motion+ | х | Х |
| | Idle object | х | |
| | Removed object | х | |

| | Crowd density estimation | х | |
|----------------|---|---|---|
| Object filters | Duration | х | х |
| | Size | Х | Х |
| | Aspect ratio v/h | Х | Х |
| | Speed | Х | Х |
| | Direction | Х | Х |
| | Object classes (Upright persons, Bikes, Cars, Trucks) | х | Х |
| | Color | х | |
| Tracking Mode | Standard tracking (2D) | Х | Х |
| | 3D tracking | х | Х |
| | 3D people tracking | х | Х |
| | Ship tracking | Х | Х |
| | Museum mode | х | х |

Network

| Standard/Video compression | H.265, H.264 (ISO/IEC 14496), M-JPEG, JPEG |
|-------------------------------|--|
| Streaming | Four (4) streams: Two (2) configurable streams in H.264 or H.265 One (1) I-frames-only stream based on first stream One (1) M-JPEG Stream Regions of Interest (ROI) |
| Supported Streams | SD 720p 1080p D1 4:3 (cropped) 640x480 1280x1024 (cropped) |
| Resolution (H x V) | |
| 1080p HD | 1920 x 1080 |
| 720p HD | 1280 x 720 |
| 432p SD | 768 x 432 |
| 288p SD | 512 x 288 |

| 144p SD | 256 x 144 |
|-----------|--|
| Protocols | IPv4, IPv6, UDP, TCP, HTTP, HTTPS, RTP/RTCP, IGMP V2/V3, ICMP, ICMPv6, RTSP, FTP, ARP, DHCP, APIPA (Auto-IP, link local address), NTP (SNTP), SNMP (V1, V3, MIB-II), 802.1x, DNS, DNSv6, DDNS (DynDNS.org, selfHOST.de, no- ip.com), SMTP, iSCSI, UPnP (SSDP), DiffServ (QoS), LLDP, SOAP, Dropbox [™] , CHAP, digest authentication |

Note: Dropbox is a trademark of Dropbox, Inc.

| Ethernet | 10BASE-T/100BASE-TX, auto-sensing, half/full duplex, Auto-MDI-X |
|------------------------|---|
| Encryption | TLS 1.0, SSL, DES, 3DES, AES |
| Ethernet connector | RJ45 |
| GOP Structure | IP, IBP, IBBP |
| Data Rate | H.265, 1080P: 61 kbps to 2.8 Mbps (depending on the scene, the frame rate, and the quality settings) H.264: 9.6 kbps to 6 Mbps |
| IP Delay (camera only) | 30fps: 120ms 60fps: 67ms |
| Interoperability | ONVIF Profile S, ONVIF Profile G, ONVIF Profile M |
| | |

Quality of service (QoS) User-selectable options

The average typical optimized bitrate in kbits/second for various visible imaging frame rates is shown in the following table:

Access and Data Security

| Password protection | Three-level |
|--|--|
| Web browser protection type | HTTPS |
| Firmware updates | Protected with authenticated secure uploads |
| Trusted Platform Module (TPM) | Supported |
| Public Key Infrastructure (PKI) | Supported |
| 802.1x network authentication with EAP/TLS | Supports TLS 1.2 with updated cipher suites including AES 256 encryption |
| 802.1x authentication using a RADIUS (Remote Authentication Dial In User Service) server | Supported |

| SSL certificate for use with HTTPS | | ith HTTPS | Supported | |
|--------------------------------------|---------------|---|---|--|
| AES encryption | | | Supports independent encryption with 128-bit keys | |
| Local Storage | | | | |
| local recording f continuous reco | | al recording f Itinuous reco | I EMMC-based memory. Provides for minimum of 4 hours that includes rding at maximum fps of both visible ge streams, metadata, and audio. | |
| Additional functions | 5 | | | |
| Video authentication | | Off / Waterr | mark / MD5 / SHA-1 / SHA-256 | |
| Compass/ | | Compass/te | e, Pre-position title, Sector title, telemetry, Lens zoom factor, Alarm Custom Logo bitmap | |
| Pixel Counter S | | Selectable a | Selectable area | |
| Live image indicator | | On/Off | | |
| Mechanical | | | | |
| Drive Unit | E | Brushless, integral pan/tilt motor drive | | |
| Supported mounting orientation | | Upright Inverted | | |
| Pan Range | 3 | 360° continuous rotation | | |
| Tilt Angle | 292° | | | |
| Tilt Range | | Jpright unit: - nverted unit: | 56° to +90° -90° to +56° | |
| Variable Pan Speed | (|).2°/second t | to 120°/second | |
| Variable Tilt Speed | 0.2°/second t | | to 90°/second | |
| Intelligent Tracking Speed | 2 | 4°/second to 120°/second | | |
| Pre-position Speed | S | Maximum 120°/second, with no more than 2.5 seconds to reach new position (excluding time to zoom and focus at new position) | | |
| Pre-position Accuracy | y (| 0.05° (typical) | | |
| Proportional Pan / Til to Zoom | tΥ | Yes | | |
| Audible Noise | <65 dB | | | |
| | | | | |

Electrical

Power, pigtail

| Electrical | |
|---|---|
| Input Voltage | 21-30 VAC, 50/60 Hz, and/or High Power over Ethernet 56VDC nominal |
| Current Consumption | 4.0A (24 VAC) 1.5A (High PoE) |
| Power Consumption (typical) (Includes integrated heater, defroster, and fan) | 72W (24 VAC) 72W (High PoE) |
| High PoE | 95W High Power over Ethernet (Requires NPD-9501-E midspan from Bosch (sold separately).); 56VDC |
| Redundant configuration | Connect both High PoE Midspan and a separate 24 VAC power source. If either the High PoE or 24 VAC power source fails, the camera seamlessly transitions over to use the remaining power source. |
| Surge protection | Built-in surge protection for power, data, and network interfaces |
| Communications | s / Software Control |
| Camera Setup/Control | Via Internet Explorer web browser version 7.0 or later, Bosch Configuration Manager, BVMS (BVMS), Bosch Video Security Client (VSC), or support for third party software |
| Supported Serial Protocols | Bosch OSRD, Pelco D/P, Forward Vision, Cohu. Requires separate eLicense installation. |
| Cloud-based services | Time-based or alarm-based JPEG posting to four different accounts. Accounts can address FTP servers or cloud-based storage facilities. Alarm events can be set up to trigger an e-mail or SMS notification. |
| Firmware upload | Completed over network using built-in web browser or from Bosch Configuration Manager |
| User Connection | S |
| Accessory Interface/ Control Data | RS-485, simplex, user-selectable baud rate or auto-baud Used to communicate with optional Alarm/ washer interface box (MIC-ALM-WAS-24) or with Bosch OSRD, Pelco P/D, Forward Vision, and Cohu serial protocols. |
| Power, network | Ethernet High PoE (95 W) RJ45 10/100Base-Tx, male connector; Female-to-female RJ45 coupler included |
| | |

24 VAC (nominal)

| Chassis ground | Gr | ound wire with connector lug | |
|--|---|--|--|
| Audio | | | |
| Compression | G.711, AAC, and L16 (live and recording) | | |
| Signal-to-Noise Ratio (SNR) | Audio-in: 47 dBA (A-weighting) Audio out: 50 dBA (A-weighting) | | |
| Mode | Two-way, full duplex audio communication | | |
| User connections | Line in: 15k ohm typical, 1.0Vrms, max Line out: 0.8Vrms at 12K ohm, typical | | |
| Environmental | | | |
| Ingress Protection Rating/ Standard | | IP68 / Type 6P (dust and immersion) when installed on a MIC-DCA or on a MIC wall moun | |
| | | IP67 (moisture and dust) rating on connectors in the base of the camera when using the IP67 Connector Kit (MIC-9K- IP67-5PK), which is also required when using non-Bosch mounts | |
| | | IP66 (directed spray) when installed on a MIC-DCA or on a MIC wall mount | |
| External Mechanical Impact (IK Code or Impact rating) | | IK10 (excluding windows) | |
| Operating temperature | | -40 °C to +65 °C (-40 °F to +149 °F) | |
| NEMA TS 2-2003 (R2008), para 2.1.5.1 using fig. 2.1 test profile | ho | 4 °C to +74 °C (-30 °F to +165 °F) for 15 urs | |
| Cold Start-up Temperature | | -40 °C (-40 °F) (Requires 60-minute warm-up prior to PTZ operations.) | |
| Storage Temperature | | -40 °C to +70 °C (-40 °F to +158 °F) | |
| Humidity | | 0 to 100% | |
| Wind Load | | 160 km/h (100 mph) (sustained) 241 km/h (150 mph) (gusts) | |
| Effective Projected Area (EPA) | | Camera: 0.0910 m² / 0.98 ft² Camera and sunshield: 0.0929 m² / (1.00) ft MIC Wall Mount: 0.0483 m² / 0.52 ft² | |
| Vibration IEC 1C Sin | | C 60068-2-6, Test Fc: Vibration (sinusoidal), | |

| Shock | IEC 60068-2-27, Test Ea: Shock, 45g, 6ms Half Sine Impulse | VG4-A-PSU2 Power supply, MIC7000 Power supply for AUTODOM |
|---|---|--|
| Construction | | without illuminators. 230VAC in, 24VAC out |
| Dimensions (W x H x D) | 421 mm x 298 mm x 181 mm (11.74 in. x 16.58 in. X 7.14 in.) | Order number VG4-A-PSU2 F.01U.096.639 F.01U.097.43 F.01U.261.378 |
| Weight | 9.0 kg (19.7 lb) | MIC-ALM-WAS-24 Interface 24VAC |
| Window | Borosilicate glass (optical) Germanium (thermal) | Grey polycarbonate interface pump connections for MIC IF Order number MIC-ALM-WA |
| Construction Material | Cast solid aluminum | MIC-DCA-HB Deep conduit r DCA mount for MIC7000 fam cameras. Aluminum. Two M2 |
| Window Wiper | Integrated, long-life silicone wiper | glands. Black (RAL 9005) color. |
| Heater | Integrated | Order number MIC-DCA-HB MIC-DCA-HBA Deep conduit |
| Fan | Integrated | DCA mount for MIC7000 and cameras. Aluminum. Two M2 |
| Defroster | Embedded in optical and thermal windows, with de- icing capability | glands. Includes an conduit a 3/4" NPT). Available in specil Black (RAL 9005) color. Order number MIC-DCA-HB A |
| Sunshield (to minimize sun loading in hot climates) | Optional; sold separately | MIC-WMB-BD Wall mount b Wall mount bracket, black sa Order number MIC-WMB-BD |
| Standard Finish | Chromate-based surface treatment with powder coat paint, sand finish | MIC-CMB-BD Corner mount Corner mount bracket, black Order number MIC-CMB-BD |
| Color | Black (RAL 9005) | MIC-SPR-BD Wall mount spi Aluminum spreader plate sui mounting, black sand finish (Order number MIC-SPR-BD |
| 9Hz, black | rmation BVS9 PTZ thermal VGA-9mm 2MP 30x al thermal/visible PTZ camera. 30x visible | MIC-SCA-BD Shallow condu Shallow conduit adapter for a MIC-SPR, black sand finish Order number MIC-SCA-BD |
| zoom. Thermal pixels), <9 Hz f Black housing | imager with high resolution (640x480 Frame rate, and 9 mm lens. | MIC-PMB Pole mount brack Pole mount bracket (include: banding straps for pole diam Order number MIC-PMB F.0 |
| 95 W outdoor I | idspan 95W 1 port outdoor PoE midspan for AUTODOME and MIC | MIC-M25XNPT34 Adapter, M steel Stainless Steel M25 to ¾" NF Order number MIC-M25XNP |
| cameras Order number | NPD-9501-E F.01U.365.279 | MIC-9K-SNSHLD-W Sunshie |
| VG4-A-PSU1 P Power supply f without illumin 120VAC in, 24\ | SU, 120VAC, for AUTODOME, MIC7000 for AUTODOME 7000, MIC IP cameras nators. | white Sunshield kit for MIC IP fusic color. Recommended for use fusion 9000i cameras installe load. Order number MIC-9K-SNSH |
| F.01U.009.667 | F.01U.081.593 | MIC-WKT-IR Washer kit, MIC Washer kit for MIC IP starligh 9000i camera models |

| VG4-A-PSU2 Power supply, 230VAC, AUTODOME, |
|--|
| MIC7000 Power supply for AUTODOME 7000, MIC IP cameras without illuminators. |
| 230VAC in, 24VAC out |
| Order number VG4-A-PSU2 F.01U.009.668 |
| F.01U.096.639 F.01U.097.433 F.01U.081.604 F.01U.261.378 |
| MIC-ALM-WAS-24 Interface box, alarm, washer pump, 24VAC |
| Grey polycarbonate interface box for alarms and washer |
| pump connections for MIC IP cameras Order number MIC-ALM-WAS-24 F.01U.286.248 |
| MIC-DCA-HB Deep conduit mount, M25 holes, black DCA mount for MIC7000 family and MIC IP fusion 9000i cameras. Aluminum. Two M25 holes for conduit/cable glands. |
| Black (RAL 9005) color. Order number MIC-DCA-HB F.01U.286.244 |
| MIC-DCA-HBA Deep conduit mount, M25 holes, black |
| DCA mount for MIC7000 and MIC IP fusion 9000i cameras. Aluminum. Two M25 holes for conduit/cable glands. Includes an conduit adapter (male M25 to female 3/4" NPT). Available in specific regions only. Black (RAL 9005) color. Order number MIC-DCA-HBA F.01U.303.166 |
| MIC-WMB-BD Wall mount bracket , black |
| Wall mount bracket, black sand finish (RAL9005) Order number MIC-WMB-BD F.01U.143.155 |
| MIC-CMB-BD Corner mount bracket, black |
| Corner mount bracket, black sand finish (RAL9005) Order number MIC-CMB-BD F.01U.143.158 |
| MIC-SPR-BD Wall mount spreader plate, black sand Aluminum spreader plate suitable for brickwork surface mounting, black sand finish (RAL9005) Order number MIC-SPR-BD F.01U.143.164 |
| MIC-SCA-BD Shallow conduit adapter, black sand |
| Shallow conduit adapter for a MIC-WMB, a MIC-PMB, or a MIC-SPR, black sand finish (RAL9005) Order number MIC-SCA-BD F.01U.143.153 |
| MIC-PMB Pole mount bracket |
| Pole mount bracket (includes 2 x 455 mm stainless steel banding straps for pole diameters 75 to 145 mm) Order number MIC-PMB F.01U.087.283 |
| MIC-M25XNPT34 Adapter, M25 to 3/4"NPT, stainless |
| steel |
| Stainless Steel M25 to ¾" NPT thread adapter Order number MIC-M25XNPT34 F.01U.301.975 |
| MIC-9K-SNSHLD-W Sunshield thermal PTZ camera, white |
| Sunshield kit for MIC IP fusion 9000i cameras, white color. Recommended for use with white color MIC IP fusion 9000i cameras installed in locations with high sun load. |
| Order number MIC-9K-SNSHLD-W F.01U.321.958 |
| MIC-WKT-IR Washer kit, MIC IR Washer kit for MIC IP starlight 7000i and MIC IP fusion 9000i camera models |

Washer kit for analog infrared MIC camera models Order number MIC-WKT-IR | F.01U.087.255

MIC-9K-IP67-5PK Connector kit thermal PTZ IP67 **5pieces**

Kit that gives IP67-rated protection from dust and moisture for some MIC IP cameras. 5-pack, white. Order number MIC-9K-IP67-5PK | F.01U.336.015

Software Options

MVS-FNTCIP NTCIP for moving cameras NTCIP license for moving cameras Available in NAM region only. Order number MVS-FNTCIP | F.01U.329.682

MVS-FCOM-PRCL License key for serial protocol Serial Protocol Software License (e-license) for IP Cameras Order number MVS-FCOM-PRCL | F.01U.314.101

Represented by:

Europe, Middle East, Africa: Bosch Security Systems B.V. P.O. Box 80002 5600 JB Eindhoven, The Netherlands Phone: + 31 40 2577 284 www.boschsecurity.com/xc/en/contact/ www.boschsecurity.com Germany: Bosch Sicherheitssysteme GmbH Robert-Bosch-Ring 5 85630 Grasbrunn Tel.: +49 (0)89 6290 0 Fax:+49 (0)89 6290 1020 de.securitysystems@bosch.com www.boschsecurity.com

North America:

Bosch Security Systems, LLC 130 Perinton Parkway Fairport, New York, 14450, USA Phone: +1 800 289 0096 Fax: +1 585 223 9180 onlinehelp@us.bosch.com www.boschsecurity.com

Asia-Pacific:

Asia-Pacific: Robert Bosch (SEA) Pte Ltd, Security Systems 11 Bishan Street 21 Singapore 573943 Phone: +65 6571 2808 Fax: +65 6571 2699 www.boschsecurity.com/xc/en/contact/ www.boschsecurity.com