LTC 9215/00 outdoor mount & LTC 9210/01, LTC 9215/00S, LTC 9219/01, and LTC 9223/01 indoor mounts

www.boschsecurity.com



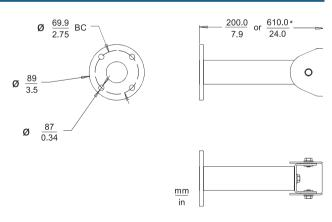


The LTC 9210/01, LTC 9215/00, LTC 9215/00S, LTC 9219/01 and the LTC 9223/01 feed-through mounts are indoor/outdoor mounting units designed for fixed camera, or camera housing installations with up to a 5 kg (11 lb) rated load. These models are made of lightweight aluminum and feature welded construction, providing an extremely rigid camera mount. In addition, the versatile swivel head rotates 360° and tilts 180° for maximum flexibility. The tubular feed-through design provides cable management from mounting head to mounting surface.

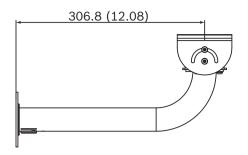
These mounts are compatible with the UHI Indoor Housing series and the UHO Outdoor Housing series. All mounts come fully assembled.

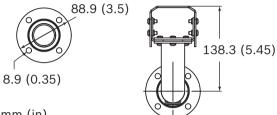
- Feed-through design for cable management
- Corrosion-resistant finish
- ► Adjustable mount heads: 360° Rotation, 180° Tilt
- Lightweight, versatile design





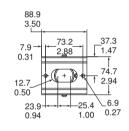
LTC 9210/01 and LTC 9223/01Column Mount for indoor use

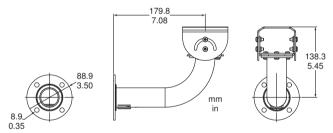




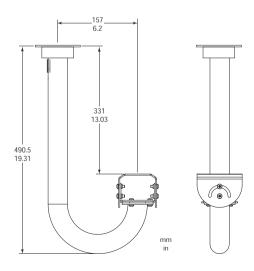
mm (in)

LTC 9215/00 Wall Bracket for outdoor use





LTC 9215/00S Short Wall Bracket for indoor use



LTC 9219/01 Feed-through J-Mount for indoor use

Technical specifications

Notice i

Mounts must be mounted as shown.

LTC 9210/01 Column Mount

Mechanical	
Mounting Head	Adjustable 360° pan, 180° tilt
Weight	0.3 kg (0.6 lb)
Maximum Load	5 kg (11 lb)
Color	Cool gray 3C
LTC 9215/00 Wall Mount 30 cm	

LTC 9215/00 Wall Mount 30 cm

Mechanical	
Mounting Head	Adjustable 360° pan, 180° tilt
Dimensions (L x H)	307 x 138 mm (12.07 x 5.45 in)
Weight	0.4 kg (0.9 lb)
Maximum Load	5 kg (11 lb)
Color	Cool gray 3C

LTC 9215/00S Wall Mount 18 cm

Mechanical	
Mounting Head	Adjustable 360° pan, 180° tilt
Dimensions (L x H)	180 x 138 mm (7.09 x 5.45 in)
Weight	0.3 kg (0.7 lb)
Maximum Load	5 kg (11 lb)
Color	Cool gray 3C

LTC 9219/01 Feed-through Ceiling J Mount

Mechanical	
Mounting Head	Adjustable 360° pan, 180° tilt
Dimension (Length)	491 mm (19.3 in)
Weight	550 g (1.2 lb)
Maximum Load	5 kg (11 lb)
Color	Cool gray 3C

LTC 9223/01 Column Mount

.. . . .

Mechanical	
Mounting Head	Adjustable 360° pan, 180° tilt
Dimension (Length)	610 mm (24 in)
Weight	544 g (1.2 lb)
Maximum Load	5 kg (11 lb)
Color	Cool gray 3C

Ordering information

LTC 9210/01 Column mount, 8", 9KG/20lb load Feed-through column mount for 20 cm (8 in), 5 kg (11 lb) maximum load; light gray finish; for indoor use. Order number **LTC 9210/01**

LTC 9215/00 Wall mount with cable feed through, 12" Wall mount for camera housing, cable feed-through, 30 cm (12 in); for outdoor use. Order number **LTC 9215/00**

LTC 9215/00S Wall mount for UHI/UHO Wall mount for camera housing, cable feed-through, 18 cm (7 in); for indoor use. Order number **LTC 9215/00S**

LTC 9219/01 Feed through J mount

J-mount for camera housing, 40 cm (15 in); for indoor use.

Order number LTC 9219/01

LTC 9223/01 Column mount, 24", 9KG/20lb load

Column Mount for camera housing, 5 kg (11 lb) max load, light gray finish; length 24 inch; for indoor use. Order number **LTC 9223/01**

Represented by:

Europe, Middle East, Africa: Bosch Security Systems B.V. P.O. Box 80002 5600 JB Eindhoven, The Netherlands Phone: + 31 40 2577 284 emea.securitysystems@bosch.com emea.boschsecurity.com Germany: Bosch Sicherheitssysteme GmbH Robert-Bosch-Ring 5 85630 Grasbrunn Germany www.boschsecurity.com North America: Bosch Security Systems, Inc. 130 Perinton Parkway Fairport, New York, 14450, USA Phone: +1 800 289 0096 Fax: +1 585 223 9180 onlinehelp@us.bosch.com www.boschsecurity.us

Asia-Pacific:

Robert Bosch (SEA) Pte Ltd, Security Systems 11 Bishan Street 21 Singapore 573943 Phone: +65 6571 2808 Fax: +65 6571 2809 apr.securitysystems@bosch.com www.boschsecurity.asia

© Bosch Security Systems 2019 | Data subject to change without notice 2053204747 | en, V7, 22. Nov 2019