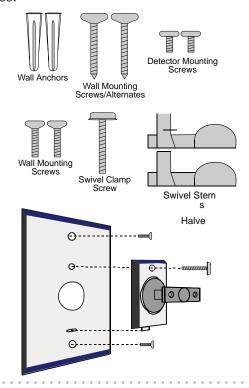
Gimbal Mount Bracket B328



en Installation Instructions



Kit includes:

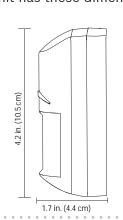


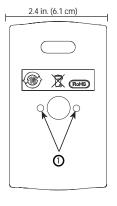
Description

Then mount as follows:

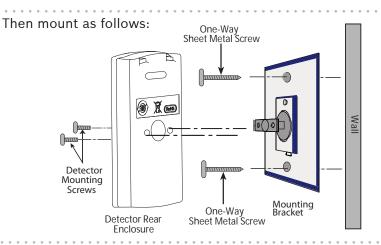
The B328 Gimbal Mount Bracket mounts on a single-gang box and allows rotation of the detector. Wires are hidden inside.

If unit has these dimensions and features:

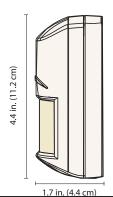




① Mounting holes. Punch out to receive screws.



If unit has these dimensions and features:

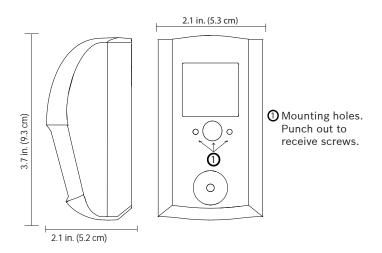




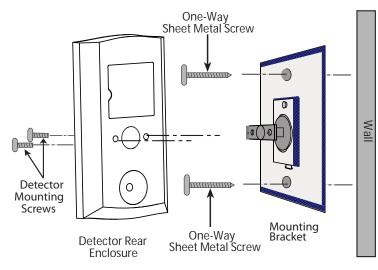
① Mounting holes. Punch out to receive screws.

Detector Mounting Screws Detector Rear Enclosure None-Way Sheet Metal Screw

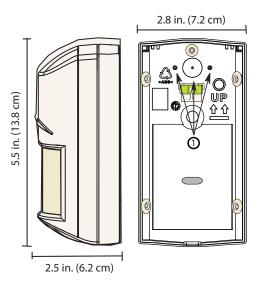
If unit has these dimensions and features:



Then mount as follows:

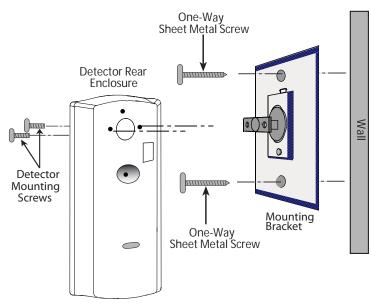


If unit has these dimensions and features:

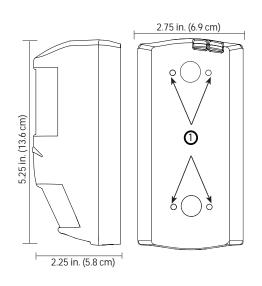


① Mounting holes. Punch out to receive screws.

Then mount as follows:

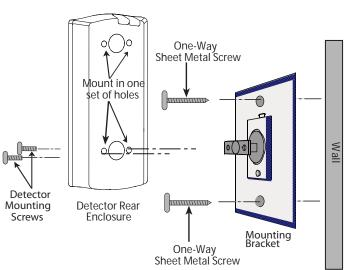


If unit has these dimensions and features:



① Mounting holes. Choose one set and punch out to receive screws.

Then mount as follows:



Reading Bosch Security Systems, Inc. Product Date Codes
For Product Date Code information, refer to the Bosch Security Systems, Inc. Web site at: http://www.boschsecurity.com/datecodes/.

